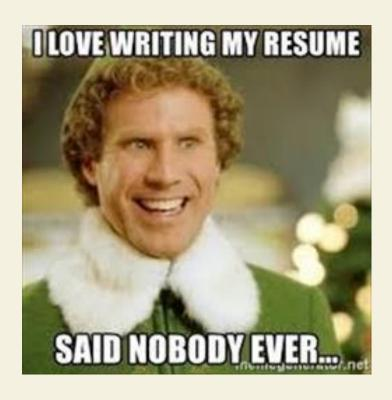


Resume Building With Bianca Portal and Dr. Youssef



Except me...

Is an engineering resume "different?"

Yes! In a way...

1. Technical Skills

- Softwares
- Languages
- Engineering concepts/models

2. Engineering Projects

- Group projects
- Lab work
- Student organization projects
- Side projects

Core Components

Core

- Education
- Skills
- Projects
- Professional Experience

Optional

- Summary
- Awards/Achievements
- Leadership
- Volunteer Experience

Education

- Focus is your college education.
- Remove high school unless there is a special reason to include it
 - (Engineering Program at your high school, Exceptionally high achieving, etc.)
- Include an Expected Graduation date
- If you are proud of your GPA, include your GPA

Skills

- Include Professional skills AND Technical Skills
- Professional Skills
 - Public Speaking, Training, Project Management, Team Leadership
- Technical Skills
 - AutoCAD, Creo, MATLAB, ArchGIS, Mills/Lathes/Water Jet,
 Surveying, Data Analysis, Advanced Excel,
- Scan Job Description: Add any skills not included (and true)
- *Order is important*
- You do not need to be an expert to include a skill on your resume

Projects

- You don't need to be done with a project to include it on your resume.
- Big (ex. senior design project) and Small (lab work) projects can both be added to your resume.
- Include 2 things:
 - An overview of what you set out to do or create.
 - How do you did it, including the technical components.

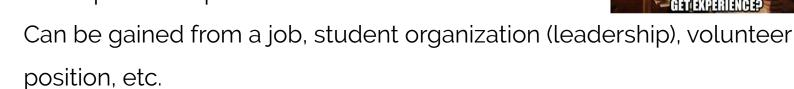
Example:

Engineering Projects

DBF Plane: Working with other engineering students to design, build, and fly a remote controlled airplane that will compete in an annual competition with other universities. Utilize tools including SolidWorks and a 3D printer to design and create our plane.

Experience

- Professional Experience > Work Experience
- Either paid or unpaid



- Focus on accomplishments over responsibility.
- Start with an action verb

"Responsible for social media accounts"

VS.

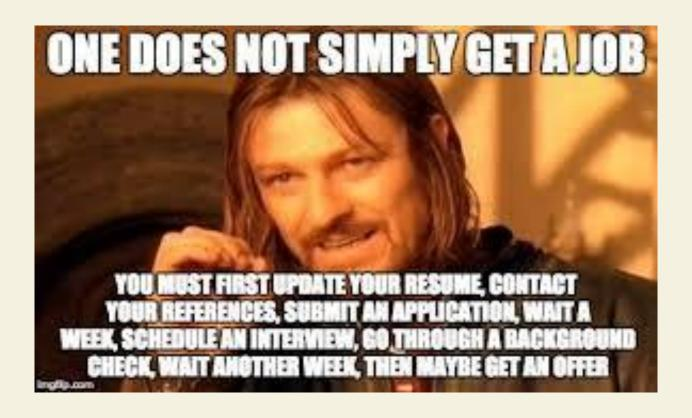
"Effectively strategized, developed and posted all social media content; Increased engagement by 10% in 2019"



8 Final Tips

Give your resume a once over and make sure that you have considered the following 8 things!

- 1. Numbers add credibility
 - Budget, Team numbers, Percentages.
- 2. White space is your friend. Think bullet points.
- 3. Reverse Chronological unless you have a special reason otherwise
- 4. Study Job Description
 - Highlight applicable skills & keywords.
- 5. Shoot for one
 - a second page if you have enough to warrant (think good book!)
- 6. Include a personalized hyperlink to your LinkedIn profile
- 7. Save as your first and last name & year
- 8. Send out as a pdf version



Boost Your Resume

Peer review Bianca Portal approval Dr. Youssef approval